

1435A/B/C/D/F Signal Generator 9kHz~3GHz/6GHz/12GHz/ 20GHz/40GHz



Ceyear Technologies Co., Ltd



Overview

Based on innovative technologies, the 1435 series signal generator achieves balance in terms of performance, economy and volumetric weight. It also has excellent spectral purity, with a single side band (SSB) phase noise of -136dBc/Hz (when the carrier is 1GHz and the frequency offset is 10kHz) or -116dBc/Hz (when the carrier is 10GHz and the frequency offset is 10kHz). It provides a high power output and a large dynamic range, with the maximum output power up to 20dBm@20GHz and an output power dynamic range greater than 150dB. It responds fast and switches to another frequency in only 1ms, which shortens the test time and improves test efficiency, meeting the needs of massive data testing; in addition, it also has excellent analog modulation and pulse modulation functions. By adopting advanced frequency synthesis and RF channel signal processing technologies, it can achieve high performance while reducing the cost. Besides, it is equipped with a 7-inch high-sensitivity LED touch screen, and supports operation by touch screen, panel buttons, rotary knobs, external mouse and keyboard, etc., which fully upgrades the users' operation experience. It adopts portable 3U chassis structure and is featured by small size and light weight, and thus is easy to carry. The 1435 series signal generator can meet both the test requirements for high performance in the R&D phase and the test requirements for high efficiency in the production phase.

Main Features

- Wide frequency coverage
- High output power
- Excellent SSB phase noise
- Extremely short frequency switching time
- High performance pulse modulation
- Built-in multi-function function generator
- Small size and light weight
- High-sensitivity LED touch screen

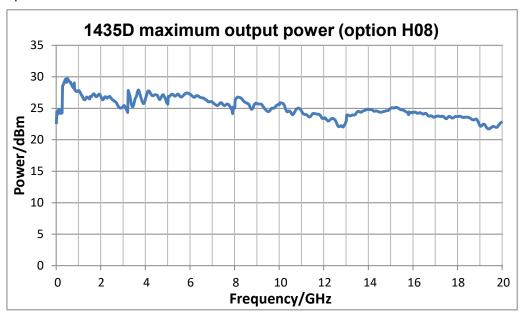
Wide frequency coverage

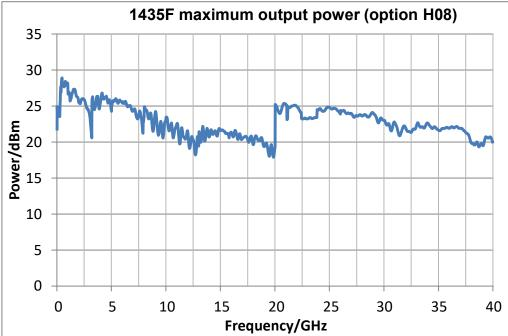
The 1435A/B/C/D/F series signal generator provides a frequency range of 9kHz~3GHz/6GHz/12GHz/20GHz/40GHz. Its lowest frequency can be as low as 9kHz and its highest frequency can be as high as 40GHz, which can meet the needs of wide frequency band testing.

High output power

When the H08 high-power output option is selected, the measured value of the full-band output power of

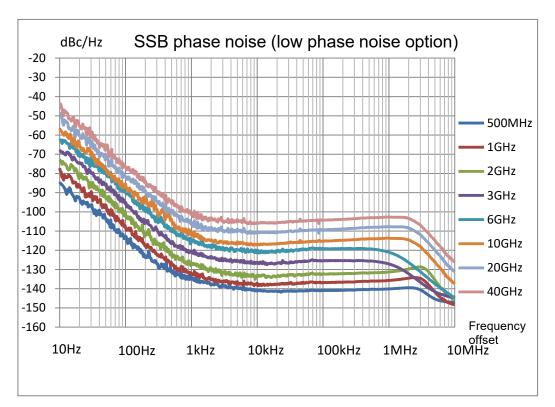
the 1435A/B/C/D series signal generator can be above 20dBm and the full-band output power of the 1435F series signal generator can be above 17dBm. In the test where high-power excitation signals are required, the 1435 series signal generator can be used to obtain the required test signal without an external amplifier.





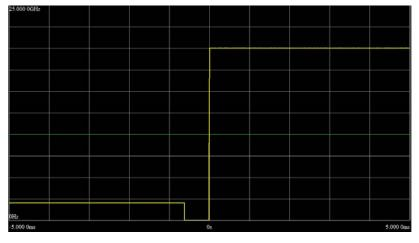
Excellent SSB phase noise

The 1435 series signal generator provides two steps of SSB phase noise for users. The standard SSB phase noise is measured at -101dBc/Hz (10GHz@10kHz), and the SSB phase noise can be as low as -116dBc/Hz (10GHz@10kHz) when the low phase noise option is selected. Users can select the phase noise as required to achieve the optimal cost performance.



Extremely short frequency switching time


The 1435 series signal generator can realize fast frequency switching in the full frequency band, and the measured frequency switching time is 0.67ms, which can meet the test requirements for high speed.

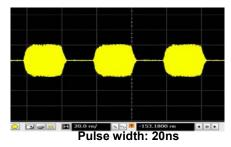


2GHz to 20GHz frequency switching time

High performance pulse modulation

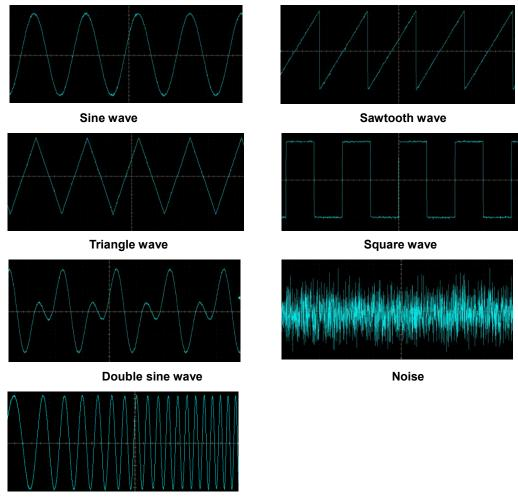
The pulse switch ratio is greater than 80dB, and the rise and fall time is shorter than 10ns. When the narrow pulse option H04 with a minimum pulse width of 20ns, a pulse width range of 20ns~42s-10ns and a step of 10ns is selected, it supports various triggering modes such as gating and external triggering. It's also equipped with the pulse string required in radar test.





Multi-function function generator

The multi-function function generator consists of seven waveform generators for generating AM/FM/ΦM modulated signals and low-frequency output signals. Two waveform generators can generate a dual-tone modulated signal by internal addition and are used for AM/FM/ΦM. The seven waveform generators include two standard function generators, one double-function generator, one scan function generator, two noise generators, and one DC generator. The DC generator generates DC levels, which can only be used for low frequency output. For the waveform generator, its sine wave frequency range is 0.1Hz~10MHz, and its frequency range of triangle wave, square wave, sawtooth wave and pulse is 0.1Hz~1MHz, and the frequency resolution is 0.1Hz.



Frequency sweep sine

Small size and light weight

By adopting the portable 3U-high chassis design, the 1435ABCDF series signal generator has its weight and volume greatly reduced (compared to bench instruments). The heaviest model of this series is 10.9kg, and the lightest model is 7.4kg.

High-sensitivity LED touch screen

The 7-inch wide LED display which supports a resolution of 800×480 pixels clearly shows the instrument status information. The combination of the capacitive screen and the tailored window interface enables the 1435ABCDF series signal generator to respond sensitively and accurately to users' touch operations. In addition to the touch screen, the user can also operate the instrument by the panel buttons, the rotary knobs (with the Enter function), and the external keyboard and mouse conveniently and quickly.



Typical Applications

General Test

The 1435 series signal generator provides complete functions and a frequency range of 9kHz~40GHz. It provides AM, FM, ΦM, and PM analog modulation functions and supports step scan and list scan. Also, it has excellent performance. By adopting a design which realizes the balance between performance, economy and volumetric weight, it supports free configuration of various options, which makes it widely available. In respect of cost, it can be used for teaching; in respect of performance, it can be used in laboratory tests.

Defense Test

The 1435 series signal generator supports high-performance pulse modulation, with a pulse-to-modulation switch ratio greater than 80dB, the rise and fall time less than 10ns, and the minimum pulse width of 20ns. It supports various pulse patterns such as pri stagger, prf jittering and pulse string, which is suitable for radar system testing. It has excellent phase noise performance and is available for receiver testing. It has a small size and can be carried along for field testing.

Production line test

The 1435 series signal generator takes only 1ms to switch to another frequency. It provides a high test speed, shortens the test time, and improves the test efficiency, thus meeting the requirements of massive data test. It provides a high power output and needs no external power amplifier, thus saving the space and cost. It supports multiple control interfaces such as USB, LAN and GPIB, which facilitates the formation of an automated test system and is suitable for production line test.

Technical Specifications

Frequency Features					
		Frequency	N (number of internal harmonic waves)		
		9kHz≤f<250MHz	1/8		
		250MHz≤f≤375MHz	1/16		
	1435A:9kHz~3GHz 1435B:9kHz~6GHz 1435C:9kHz~12GHz 1435D:9kHz~20GHz	375MHz <f≤750mhz< td=""><td>1/8</td></f≤750mhz<>	1/8		
Frequency		750MHz <f≤1.5ghz< td=""><td>1/4</td></f≤1.5ghz<>	1/4		
Range		1.5GHz <f≤3ghz< td=""><td>1/2</td></f≤3ghz<>	1/2		
	1435F:9kHz~40GHz	3GHz <f≤6ghz< td=""><td colspan="2">1</td></f≤6ghz<>	1		
		6GHz <f≤12ghz< td=""><td>2</td></f≤12ghz<>	2		
		12GHz <f≤24ghz< td=""><td>4</td></f≤24ghz<>	4		
		24GHz <f≤40ghz< td=""><td>8</td></f≤40ghz<>	8		

Frequency Resolution	0.001Hz						
Frequency Switching Time	≤1ms (typical value ²)						
Time Base Aging Rate (Typical Value)	Standard: ±5×10 ⁻⁷ /year (after continuous switch-on for 30 days) High Stability Time Base option H10: ±5×10 ⁻⁸ /year (after continuous switch-on for 30 days)						
	±5×10 ⁻¹⁰ /day(after co	ontinuo	us switch-on fo	or 30 days)			
Reference	Frequency			10MHz			
Output	Power			>+4dBm, to 50Ω load			
Reference	Frequency			1MHz~50MHz, step 1Hz			
Input	Power			0dBm~+7dBm, impedance 50Ω			
Scanning Features				942111 74211	і, шірос	idilioo c	7012
	Step Scan, List Scan						
Scan Dwell Time	100µs~100s	·					
Power Features							
Minimum Power	Standard			Option H01			
	-15dBm (can be set -	.20dBm		-110dBm (car	he set	-135dF	Rm)
Maximum Power	\	Standa	,	High Power O			,
(25±10°C)	1435A/B	Otarida		riigii i owei e	atput 0	Puon	100
,	9kHz≤f≤3GHz	18d	Rm	22dBm			
	3KI 12=1=3OI 12	1001	Dill	ZZGDIII			
	3GHz <f≤5ghz< th=""><th colspan="2">z<f≤5ghz 16dbm<="" th=""><th colspan="3">20dBm</th><th></th></f≤5ghz></th></f≤5ghz<>	z <f≤5ghz 16dbm<="" th=""><th colspan="3">20dBm</th><th></th></f≤5ghz>		20dBm			
	5GHz <f≤6ghz< th=""><th colspan="2"></th><th colspan="3">18dBm</th><th></th></f≤6ghz<>			18dBm			
	1435C/D 9kHz≤f≤3GHz 16dBm 3GHz <f≤20ghz< td=""> 15dBm 1435F 9kHz≤f≤3GHz 14dBm</f≤20ghz<>						
			Bm	21dBm			
			Bm	20dBm			
			Bm	20dBm			
	3GHz <f≤17ghz< th=""><th>13d</th><th>Bm</th><th colspan="2">17dBm</th><th></th></f≤17ghz<>	13d	Bm	17dBm			
	17GHz <f≤40ghz< th=""><th>11d</th><th>Bm</th><th colspan="3">15dBm</th><th></th></f≤40ghz<>	11d	Bm	15dBm			
	Standard			I			
Power Accuracy	Power (dBm)	10~Ma	ximum Power	-10 to 10		-15 to	10
(25±10°C)	, ,						
	Frequency						
	9kHz≤f≤2GHz	±0.8dB	3	±0.6dB		±1.5dE	3
	2GHz <f≤20ghz< th=""><th>±0.9dB</th><th>3</th><th>±0.7dB</th><th></th><th>±1.5dE</th><th>3</th></f≤20ghz<>	±0.9dB	3	±0.7dB		±1.5dE	3
	20GHz <f≤40ghz (dbm)="" 10="" attenuator="" b="" frequency<="" h01a="" maximum="" power="" programmable="" step="" th="" to="" ±0.9db=""><th colspan="2">±0.8dB ±1.8dB</th><th>3</th></f≤40ghz>		±0.8dB ±1.8dB		3		
			-10 to 10 -70 to 10		10	-90 to 70	
					-		
	9kHz <f≤2ghz< th=""><th>±0.8dB</th><th>3</th><th>±0.6dB</th><th>±0.7dB</th><th></th><th>±1.4dB</th></f≤2ghz<>	±0.8dB	3	±0.6dB	±0.7dB		±1.4dB
		1		<u> </u>	<u> </u>		1

	2GHz <f≤20ghz th="" ±0<=""><th>.9dB</th><th>±0.7dB</th><th>±0.7dB</th><th>±1.6dB</th></f≤20ghz>	.9dB	±0.7dB	±0.7dB	±1.6dB
	20GHz <f≤40ghz th="" ±0<=""><th>.9dB</th><th>±0.8dB</th><th>±1.1dB</th><th>±2.0dB</th></f≤40ghz>	.9dB	±0.8dB	±1.1dB	±2.0dB
Power Resolution	0.01dB				
Output Impedance	50Ω (rated value ³)				
Source Standing		<1.7			
Wave Ratio, VSWR (Internal		<1.6			
Fixed	13GHz <f≤20ghz< th=""><th><1.8</th><th></th><th></th><th></th></f≤20ghz<>	<1.8			
Amplitude) (Typical Value)	20GHz <f≤40ghz< th=""><th><1.6</th><th></th><th></th><th></th></f≤40ghz<>	<1.6			
Maximum Reverse Power	0.5W (0V DC) (rated va	alue)			
Spectral Purity 4					
	9kHz≤f≤10MHz	<-23dBc			
	10MHz <f≤2ghz< th=""><th colspan="4"><-30dBc</th></f≤2ghz<>	<-30dBc			
Harmonic Wave (at +10dBm)	2GHz <f≤6ghz (1435B)</f≤6ghz 	<-30dBc			
	2GHz <f≤20ghz< td=""><td colspan="4"><-55dBc</td></f≤20ghz<>	<-55dBc			
	20GHz <f≤40ghz< th=""><th colspan="4"><-50dBc (typical value)</th></f≤40ghz<>	<-50dBc (typical value)			
	9kHz≤f≤6GHz	None			
Subharmonic	6GHz <f≤12ghz< td=""><td></td><td><-60dBc</td><td></td><td></td></f≤12ghz<>		<-60dBc		
Wave (at +10dBm)	12GHz <f≤24ghz< td=""><td></td><td colspan="3"><-55dBc</td></f≤24ghz<>		<-55dBc		
	24GHz <f≤40ghz< th=""><th colspan="2"><-50dBc</th><th></th><th></th></f≤40ghz<>	<-50dBc			
	Frequency	Standard	Low Phase No	oise Option	
	9kHz≤f≤250MHz	<-54dBc	<-60dBc		
Non-Harmonic Wave (at 0dBm,	250MHz <f≤3ghz< td=""><td colspan="3"><-62dBc <-77dBc</td><td></td></f≤3ghz<>	<-62dBc <-77dBc			
10kHz	3GHz <f≤6ghz< td=""><td><-56dBc</td><td><-71dBc</td><td></td><td></td></f≤6ghz<>	<-56dBc	<-71dBc		
Frequency Offset)	6GHz <f≤12ghz< td=""><td><-50dBc</td><td><-65dBc</td><td></td><td></td></f≤12ghz<>	<-50dBc	<-65dBc		
,	12GHz <f≤24ghz< th=""><th><-44dBc</th><th><-59dBc</th><th></th><th></th></f≤24ghz<>	<-44dBc	<-59dBc		
	24GHz <f≤40ghz< th=""><th><-38dBc</th><th><-53dBc</th><th></th><th></th></f≤40ghz<>	<-38dBc	<-53dBc		
SSB Phase	Standard				
Noise	Frequency	100Hz 10kH		10kHz	
(dBc/Hz at +10dBm)	100MHz	-83		-115	
· rodbiii)	250 MHz	-93		-127	
	500MHz	-89		-121	
	1 GHz	-83		-115	
	2 GHz	-77		-109	
	3GHz	-74		-105	

	4 GHz	-71		-103	
	6 GHz	-68		-99	
	10 GHz	-63		-95	
	20 GHz	-57		-89	
	40 GHz	-51		-83	
	Low Phase Noise	Option			
	Frequency	100Hz	1kHz	10kHz	100kHz
	100MHz	-83	-112	-131	-131
	250 MHz	-93	-123	-139	-139
	500MHz	-89	-119	-135	-135
	1 GHz	-83	-113	-132	-132
i 	2 GHz	-77	-107	-126	-126
	3GHz	-74	-104	-121	-121
	4 GHz	-71	-101	-120	-120
	6 GHz	-68	-98	-115	-115
	10 GHz	-63	-93	-113	-113
	20 GHz	-57	-87	-107	-107
	40 GHz	-51	-81	-101	-101

Modulation Features				
Frequency Modulation ⁵	Maximum frequency offset: N × 16MHz (N is the number of fundamental harmonic wave)			
(Option H02)	Accuracy (1kHz modulation rate, frequency offset: N \times 500kHz): \pm (2% \times set frequency offset + 20Hz)			
	Modulation rate (3dB bandwidth, frequency offset: N × 500kHz): DC-7MHz Distortion (1kHz rate, frequency offset: N × 500kHz): <0.4%			
Phase Modulation ⁵ (Option H02)	·	the number of fundamental harmonic wave) ncy offset: N × 500kHz): ± (2% × set phase		
	Modulation rate (3dB bandwidth, phase offset: N × 8rad): DC-1MHz Distortion (1kHz modulation rate, phase offset: N × 8rad): <0.4%			
Amplitude Modulation ⁵ (Option H02)	Maximum depth: >90% Modulation rate: (1kHz modulation rate, 30% modulation depth): ±(4% × set depth +1%)			
	Modulation rate (bandwidth: 3dB; modulation depth: 30%; frequency test point 1GHz, 5GHz, 20GHz, 40GHz): DC~100kHz			
	Distortion: (1kHz modulation rate, linear mode, total harmonic distortion, 30% modulation depth): <2%;			
Pulse	Switching ratio	>80dB		
Modulation ⁶ (Option H03)	Rise and fall time	<10ns		
(0)	Minimum pulse of internal fixed amplitude	1μs		
	Minimum pulse of non-fixed amplitude	100ns		
Narrow Pulse	Switching ratio	>80dB		

Modulation ⁶ (Option H04)	Rise and fall time	<10ns	
	Minimum pulse of internal fixed amplitude	1µs	
	Minimum pulse of non-fixed amplitude	20ns	
Internal Analog Modulation Signal Generator (Option H02)	It provides three independent signals for frequency/phase modulation, amplitude modulation and low frequency output signals Waveform: sine wave, square wave, triangle wave, sawtooth wave Frequency range: sine wave 0.1Hz~10MHz Square wave, triangle wave, sawtooth wave 0.1Hz~1MHz Frequency resolution: 0.1Hz Low frequency output: amplitude 0~5V peak (rated value), to 50Ω load		
Internal Pulse Generator (Option H03)	Pulse width: 20ns~(42s-10ns) (rated value) Pulse period: 40ns~42s (rated value) Resolution: 10ns		
Multi-Function Function Generator (Option H05)	The Multi-function generator consists of 7 waveform generators. The generator can be set separately or five generators can be set simultaneously by using the AM, FM/ΦM and the composite modulation features in the low-frequency output. Waveform: Function generator 1: sine wave, triangle wave, square wave, sawtooth wave, pulse Function generator 2: sine wave, triangle wave, square wave, sawtooth wave, pulse Dual function generator: sine wave, triangle wave, square wave, sawtooth wave, pulse, phase offset and amplitude ratio of audio 2 relative to audio 1; Scan function generator: sine wave, triangle wave, square wave, sawtooth wave; Noise generator 1: uniform, Gaussian; Noise generator 2: uniform, Gaussian; DC: LF output only; Frequency parameters: Sine wave: 0.1Hz to 10MHz; Triangle wave, square wave, sawtooth wave, pulse: 0.1Hz to 1MHz;		
General Features	,		
RF Output Port	1435A/B/C: N type (negative), impedance 50Ω 1435D: 3.5mm (positive), N type (negative) (option H91), impedance 50Ω 1435F: 2.4mm (positive), impedance 50Ω		
Maximum Dimensions (width × height × depth)	Width × height × depth: 330mm × 147mm × 397mm (excluding the handle) 420mm × 147mm × 445mm (including the handle)		
Weight	<12kg (the weight varies with the model and option configuration)		
Power Supply	100~120VAC, 50~60Hz; or 200~240VAC	C, 50~60Hz (self-adaptive)	
Power Consumption	Less than 300W		
Temperature Range	Operating temperature: 0℃~+50℃; storage temperature: -40℃~+70℃		

Note: 1. The 1435 series signal generator can be stored at ambient temperature for 2 hours. After preheating for 30 minutes, the attenuator is automatically coupled (or ALC power is greater than -5dBm) to meet the performance of each indicator within a given working range.

- 2. The typical value is a supplementary feature given based on the stereotype value, which is only for user reference, and will not be assessed.
- 3. The rated value refers to the expected performance, or describes the product performance that is useful in the product but is not included in the product warranty.
- 4. The spectral purity indicates that the point frequency has no modulation mode.
- 5. The technical specifications of frequency modulation, phase modulation and amplitude modulation are applicable to frequencies above 10MHz.
- 6. The technical specifications of pulse modulation and narrow pulse modulation are applicable to frequencies above 50MHz.

Order Information

Main unit:

1435A signal generator 9kHz~3GHz

1435B signal generator 9kHz~6GHz

1435C signal generator 9kHz~12GHz

1435D signal generator 9kHz~20GHz

1435F signal generator 9kHz~40GHz

Standard:

No.	Name	Description
1	Power cord assembly	Standard three-core power cord
2	User manual	
3	Programming manual	
4	Product certificate	

Options:

Code	Name	Function
1435-H01	115dB Programmable Step Attenuator	Expand the output power dynamic range.
1435-H02	Analog Modulation	Increase analog modulation functions, including AM, FM, ФМ, and low frequency output.
1435-H03	Pulse Modulation	Increase the pulse modulation function with a minimum pulse width of 100ns.
1435-H04	Narrow Pulse Modulation	Increase the pulse modulation function with a minimum pulse width of 20ns.
1435-H05	Multi-function Function Generator	Add a richer analog modulation signal format. (Note: The H05 option is available after the H02 analog modulation option is selected).
1435-H06	Low Phase Noise	Optimize SSB phase noise, 10GHz@10kHz: -113dBc/Hz.
1435-H08	High Power Output	Increase the maximum output power.
1435-H10	High Stability Time Base Option	Internal time base aging rate.
1435-H50	Calibration Certificate	Instrument calibration.

1435-H91	N type Connector for RF Output	N type connector for RF output, applicable to 1435D.
1435-H92	RF Output Moving to the Rear Panel	RF output on rear panel.
1435-H93	Portable Handle	3U handle.
1435-H94	Rack Mount Kit	Mounting kit for the upper cabinet.
1435-H95	Aluminum alloy Transport Case	High-strength lightweight aluminum alloy transport case with handle and universal roller for easy transportation.
1435-H98	English Kit	English panel, English manual, English operation interface and English operating system.
1435-S01	Arbitrary Wave	Support arbitrary wave data download and broadcast, generate baseband signal or realize signal replay, only for 1435-V
1435-S02	Linear Frequency Modulation	Support linear frequency modulation function, only for 1435-V
1435-S03	White Gaussian Noise	Support pure noise generation, additive noise, continuous wave interference function, only for 1435-V



Explore the Future

